How to submit an abstract on IPRC2019 System (Conference Management Toolkit 2019)

Click on Button of the official IPRC Site to open log in page of the CMT (see Figure 01)



Figure 1

Paper submissions and reviews are made through Microsoft Conference Management Toolkit (CMT) website. To submit your paper for the conference, it is necessary to register on the website https://cmt3.research.microsoft.com/User/Login?ReturnUrl=%2FIPRC2019 (Figure 2). If you need instructions for using the website, you can find the paper submission process described below

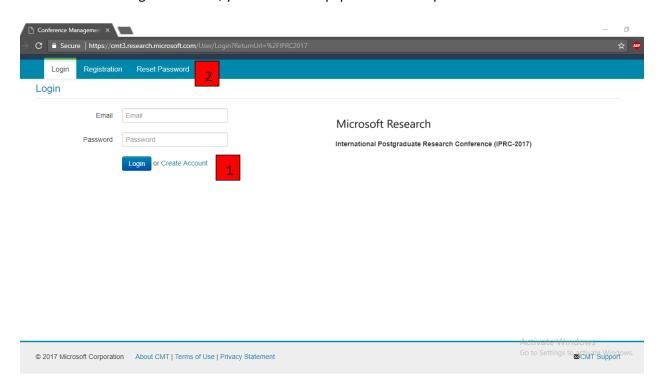


Figure 2

If you do not have a Microsoft CMT account, click on the link Create account (red marker 1).

In case there is already an account created with your email address, click on **Reset password** (red marker 2) and enter your email address in the specified field, and the system will send you a new password.

Create CMT Account

Login Registration	Reset Password	
Create New Ac	count	
Login information		
* Email	Email	This email will be used to login into CMT
* Password	Password	
* Confirm Password	Confirm Password	
Personal Information	on	
* First Name	First Name	
Middle Initial	Initial	
* Last Name	Last Name	
Nickname	Nickname	
* Organization Name	Organization Name	
* Country/Region	Select v	
Phone Number	Phone Number	
Alternate Email	Alternate Email	
Verification		
Enter the characters you s New Audio		
	■ I agree to the Microsoft CMT's A	author's Statement, Terms Of Use and Privacy Statement
	Register	No, thanks
© 2017 Microsoft Corporatio	n About CMT Terms of Use Pr	ivacy Statement ■CMT Support

Figure 3

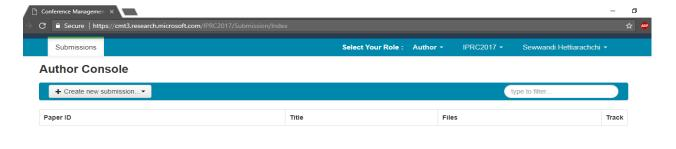
Fill out the form and click on the button **Register**. Pay close attention that you have typed your email address correctly, because all announcements concerning your paper status will be sent to it.

After successful registration, click on **All Conferences** on the page as depicted in Figure 4 (red marker 1) and start typing the conference title in the search field: iprc... (red marker 2). Click on the complete title of the conference (International Postgraduate Research Conference (IPRC 2019)) that appears in the table below (red marker 3).



Figure 4

Click on the button **+Create New Submission** on the new page as depicted in Figure 5 and select your area of paper submission as depicted in Figure 6



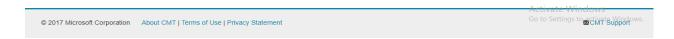
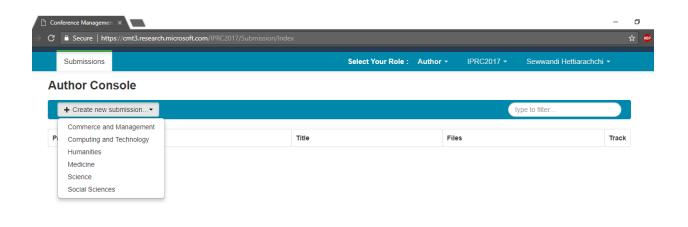


Figure 5



		Activate Windows
© 2017 Microsoft Corporation	About CMT Terms of Use Privacy Statement	Go to Settings to activate Windows.

Figure 6

Fill out the paper title in the **Title** field (red marker 1) on the page as depicted in Figure 7. In the **Abstract** field, type your paper abstract in no more than 3000 characters (word count should not exceed 350) (red marker 2). If you have a coauthor on your paper, fill out his/her email address and click on the button **+Add** (red marker 3). Upload e-version (.docx, .doc, .pdf) of your abstract using **Upload from Computer** (red marker 4). Finally, click on the button **Submit**.

Submissions				Select Your Role :	Author → IPRC2017 →	Sewwandi Hettiarachchi 🕶
Create Nev	w Submission					
Track: Computing a	and Technology					
TITLE AND ABSTRA	ACT					
	*Tritle Tritle		1			
*AI	ostract		2			
AUTHORS You may optionally add	3000 characters left your collaborators.					
Primary Contact	Email	First Name	Last Name	Organization		Country
	sewwandih@kln.ac.lk	Sewwandi	Hettiarachchi	Faculty of Graduate Studies University of Kelaniya		x † †
Email Enter email to add new au	+ Add 3					
You can upload from 1 to 3	3 files. Maximum file size is 3 Mb. We accept doc, pdf formats					
			Drop file -0 © Upload fro			
	Submit Cancel					

Figure 7